UGANDA PRISONS SERVICE MONTHLY STATISTICS SUMMARY JUNE, 2022

1.PRISONERS

1.1. Population Change

Table 1: June, 2022 Average Population of Prisoners

Categories	June			May			Percentage
	Males	Females	Total	Males	Females	Total	Change (%)
Convicts:	32,548	1,510	34,058	31,968	1,648	33,616	1.3
Remands:	34,069	1,621	35,690	33,407	1,761	35,168	1.5
Debtors:	295	76	371	304	64	368	0.8
Total:	66,912	3,207	70,119	65,679	3,473	69,152	1.4
Percentage (%)	95.4	4.6	100.0	95.0	5.0	100.0	
Approved Capacity			19,986			19,986	
Occupancy Rate (%)			350.8			346.0	

1.2. Percentage composition of remands, convicts and debtors

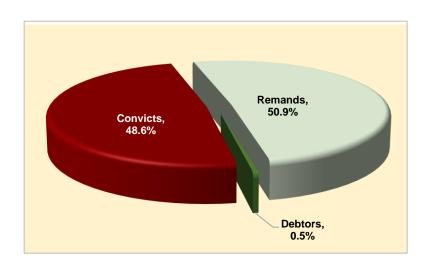


Figure 1: Composition of Prisons population

1.3. Monthly Population Trends of Prisoners (July, 2021 to June, 2022)

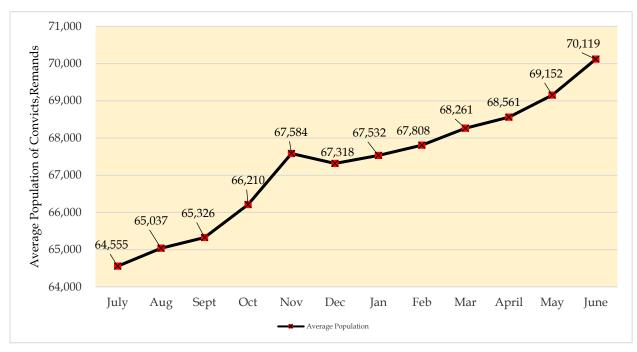


Figure 1: Monthly population Trend of prisoners

1.1. Population Composition Trends for Convicts, Remands, and Debtors for the period July, 2021 to June, 2022

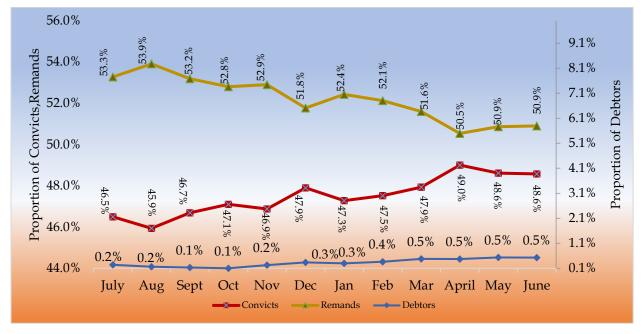


Figure 2: Monthly composition trends of convicts, remands, and debtors

2. **STAFFING POSITION**

Staff Strength

Table 2: Current Staff Strength.

STAFF CATEGORY	GENDEI	TOTAL		
STAFF CATEGORI	Males	Females	IOIAL	
Uniformed	8,657	3,442	12,099	
Senior officers	367	82	449	
Principal officers	420	110	530	
NCOs	7,870	3,250	11,120	
Non-Uniformed	263	233	496	
Senior officers	98	85	183	
Junior officers	165	148	313	
Total	8,920	3,675	12,595	
Trainees at PATS	166	36	202	
CASPs	166	36	202	
GRAND TOTAL	9,086	3,711	12,797	
Percentage	71.0	29.0	100.0	

Uniformed staff by Rank

Table 3: Uniformed staff by Rank

RANK	Male	Female	Total
CGP	1		1
ACGP	4		4
CP	18	1	19
Ag CP	2	1	3
ACP	19	6	25
SSP	36	7	43
SP	83	25	108
ASP	138	31	169
CASP	66	11	77
CASP (Trainees)	166	36	202
PO I	142	36	178
PO II	278	74	352
Ch/Wdr I	182	45	227
Ch/Wdr II	255	62	317
Ch/Wdr III	425	165	590
Sgt/Wdr	1,042	470	1,512
Cpl/Wdr	1,652	803	2,455
Wdr	4,314	1,705	6,019
Total	8,823	3,478	12,301