UGANDA PRISONS SERVICE MONTHLY STATISTICS SUMMARY OCTOBER, 2021

Population Change

Table 1: October, 2021 Average Population of Prisoners

Categories	October			September			Percentage
	Males	Females	Total	Males	Females	Total	Change (%)
Convicts:	29,811	1,338	31,149	29,179	1,321	30,500	2.1
Remands:	33,378	1,589	34,967	33,225	1,517	34,742	0.6
Debtors:	72	22	94	69	15	84	11.9
Total:	63,261	2,949	66,210	62,473	2,853	65,326	1.4
Percentage (%)	95.5	4.5	100.0	95.6	4.4	100.0	
Approved Capacity			19,986			19,986	
Occupancy Rate (%)			331.3			326.9	

Percentage composition of remands, convicts and debtors

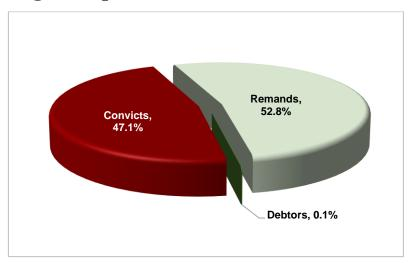


Figure 1: Composition of Prisons population

Monthly Population Trends of Prisoners January, 2021 - October, 2021

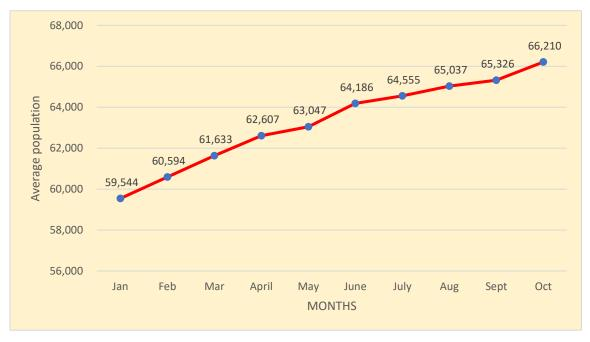


Figure 1: Trend of prisoners for the period January, 2021 -October, 2021

Population Composition Trends for Convicts, Remands, and Debtors January, 2021 - October, 2021

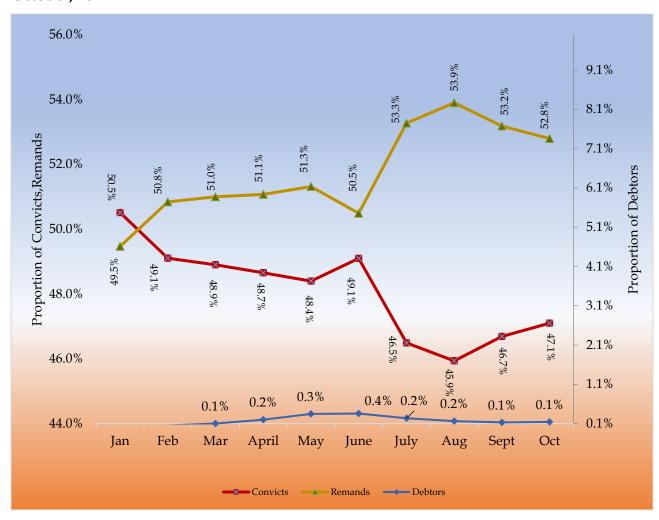


Figure 2: Trends of convicts, remands, and debtors January, 2021-October, 2021

2. STAFFING POSITION

Staff Strength

Table 2: Current Staff Strength.

STAFF CATEGORY	GEN	ТОТАІ	
STAFF CATEGORI	Males	Females	TOTAL
Uniformed	7,372	2,924	10,296
Senior officers	373	81	454
Principal officers	414	110	524
NCOs	6,585	2,733	9,318
Non-Uniformed	250	218	468
Senior officers	76	42	118
Junior officers	174	176	350
Total	7,622	3,142	10,764
Recruit Warders & Wardress at PATS	1,470	562	2,032
GRAND TOTAL	9,092	3,704	12,796
Percentage	71.1	28.9	100.0

Uniformed staff by Rank

Rank	Total
Commissioner General	1
Deputy Commissioner General	1
Directors	6
Commissioners	14
Assistant Commissioners	31
Senior Superintendents of Prisons	31
Superintendent of Prisons	89
Assistant Superintendent of Prisons	184
Cadet Assistant Superintendent of Prisons	97
Principal Officer I	79
Principal Officer II	445
Chief Warders I	39
Chief Warders II	321
Chief Warders III	489
Sergeant Matron	894
Corporal and Assistant Matron	2,507
Warders and Wardress	5,068
Recruit Warders & Wardress (Trainees)	2,032
Total	12,328